


## King Cloud V Packages

# King Cloud V Packages: 3 Seaters

### Packages

RW (Recliner + Wide Arms) | RC (Recliner + Compact Arms) SMART (SMART Pockets™) | Modules Depth 1040–1500 (41–59")



2x ArmWide SMART




#### 3 STR 800RW 3x 800B.

2x ArmWide



2940 (115.75")

3 STR 800RW SMART 3x 800R. 2x ArmWide SMART



2940 (115.75")

3 STR 700RW 3x 700R.





3 STR 700RW SMART 3x 700R. 2x ArmWide SMART






### 3 STR 700RC 3x 700R.

2x ArmCompact



2495 (98.25")

3 STR 700RC SMART 3x 700R. 2x ArmCompact SMART



2495 (98,25")

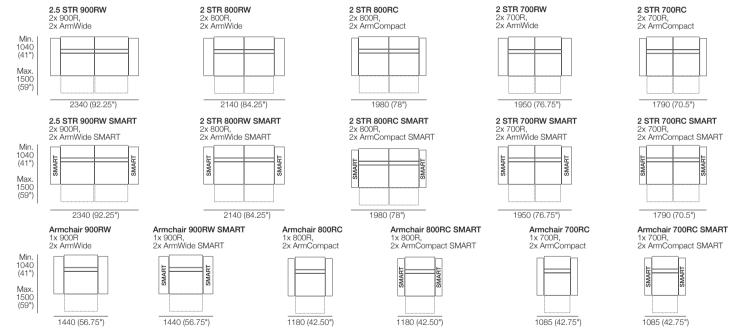
Effective August 2021. King Cloud V uses TouchGlide® Technology. The weight limit for the recliner mechanism used in King Cloud V is 120kg (264.5lb). The weight limit for King Cloud V footrest is 15kg (33lb). Maximum allowable subwoofer dimensions: Height: 415 (16.5") Width: 220 (8.75") Depth: 640 (25.25"). As King Living has a policy of continuous improvement, changes to products and specifications may be made without prior notice. Images and drawings are representative of design only. Accessories not included.

IMPORTANT: ALWAYS FULLY RETRACT THE FOOTREST BEFORE SITTING IN OR GETTING OUT OF THE RECLINER. To avoid damage to your recliner, the reclining function should only be operated when you are seated in the recliner. Any open footrests, which have a 15kg (33lb) weight limit, must be closed before getting out of or into the seat. Sliding forward over the footrest to get out of the seat or getting into a fully reclined seat may cause damage to the mechanism of the recliner and can result in the sofa tipping forward in extreme cases. This built-in tipping point was specifically designed to preserve the integrity of the mechanism if too much pressure is placed on it and to avoid permanent damage. Damage caused by improper use of Recliners will not be covered under Warranty.

### King Cloud V Packages: 2 Seaters | Armchairs

### Packages

RW (Recliner + Wide Arms) | RC (Recliner + Compact Arms) SMART (SMART Pockets<sup>™</sup>) | Modules Depth 1040–1500 (41–59")



Effective August 2021. King Cloud V uses TouchGlide® Technology. The weight limit for the recliner mechanism used in King Cloud V is 120kg (264.5lb). The weight limit for King Cloud V footrest is 15kg (33lb). Maximum allowable subwoofer dimensions: Height: 415 (16.5") Width: 220 (8.75") Depth: 640 (25.25"). As King Living has a policy of continuous improvement, changes to products and specifications may be made without prior notice. Images and drawings are representative of design only. Accessories not included.

IMPORTANT: ALWAYS FULLY RETRACT THE FOOTREST BEFORE SITTING IN OR GETTING OUT OF THE RECLINER. To avoid damage to your recliner, the reclining function should only be operated when you are seated in the recliner. Any open footrests, which have a 15kg (33lb) weight limit, must be closed before getting out of or into the seat. Sliding forward over the footrest to get out of the seat or getting into a fully reclined seat may cause damage to the mechanism of the recliner and can result in the soft tipping forward in extreme cases. This built-in tipping point was specifically designed to preserve the integrity of the mechanism if too much pressure is placed on it and to avoid permanent damage. Damage caused by improper use of Recliners will not be covered under Warranty.

### King Cloud V Modules + Media Consoles | General Dimensions

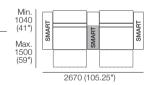
### Modules + Media Consoles: MC or MC Wedge

RW (Recliner + Wide Arms) | RC (Recliner + Compact Arms) | SMART (SMART Pockets™) | Charge (Wireless Device Charging) XW (Extra Wide) | Configurations | Dimensions | Drawings with SMART components shown

2.5STR 900RW + Media
2x 900R, 2x ArmWide,
1x MC Storage XW SMART

<sup>-</sup> 2.5STR 900RW + Media SMART 2x 900R, 2x ArmWide SMART, 1x MC Storage XW SMART

- 2.5STR 900RW + Media SMART Charge
2x 900R, 2x ArmWide SMART,
1x MC Storage XW SMART Charge



3x 900B, 2x ArmCompact SMART.

2STR 800RW + Media 2x 800R, 2x ArmWide, 1x MC Storage XW SMART

2STR 800RW + Media SMART 2x 800R, 2x ArmWide SMART, 1x MC Storage XW SMART

2STR 800RW + Media SMART Charge 2x 800R, 2x ArmWide SMART, 1x MC Storage XW SMART Charge

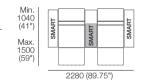


2470 (97.25")

- 2STR 700RW + Media Console
2x 700R, 2x ArmWide,
1x MC Storage XW SMART

2STR 700RW Media SMART
2x 700R, 2x ArmWide SMART,
1x Media Console Storage XW SMART

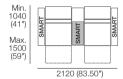
 — 2STR 700RW Media SMART Charge 2x 700R, 2x ArmWide SMART, 1x MC Storage XW SMART Charge



 2STR 700RC Media
2x 700R, 2x ArmCompact, 1x MC Storage XW SMART

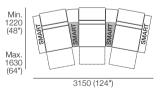
2STR 700RC Media SMART
2x 700R, 2x ArmCompact SMART,
1x Media Console Storage XW SMART

2STR 700RC Media SMART CHARGE 2x 700R, 2x ArmCompact SMART, 1x MC Storage XW SMART Charge



### 3STR 700RC + MC Wedge Storage SMART Charge

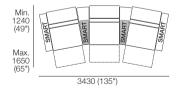
3x 700R, 2x ArmCompact SMART, 2x MC Wedge Storage Compact SMART Charge





3STR 900RC + MC Wedge Storage SMART Charge

3STR 800RC + MC Wedge Storage SMART Charge 3x 800R, 2x ArmCompact SMART, 2x MC Wedge Storage Compact SMART Charge



Effective August 2021. King Cloud V uses TouchGlide® Technology. The weight limit for the recliner mechanism used in King Cloud V is 120kg (264.5lb). The weight limit for King Cloud V footrest is 15kg (33lb). Maximum allowable subwoofer dimensions: Height: 415 (16.5") Width: 220 (8.75") Depth: 640 (25.25"). As King Living has a policy of continuous improvement, changes to products and specifications may be made without prior notice. Images and drawings are representative of design only. Accessories not included.

IMPORTANT: ALWAYS FULLY RETRACT THE FOOTREST BEFORE SITTING IN OR GETTING OUT OF THE RECLINER. To avoid damage to your recliner, the reclining function should only be operated when you are seated in the recliner. Any open footrests, which have a 15kg (33lb) weight limit, must be closed before getting out of or into the seat. Sliding forward over the footrest to get out of the seat or getting into a fully reclined seat may cause damage to the mechanism of the recliner and can result in the soft tipping forward in extreme cases. This built-in tipping point was specifically designed to preserve the integrity of the mechanism if too much pressure is placed on it and to avoid permanent damage. Damage caused by improper use of Recliners will not be covered under Warranty.