

Lume SMART Light

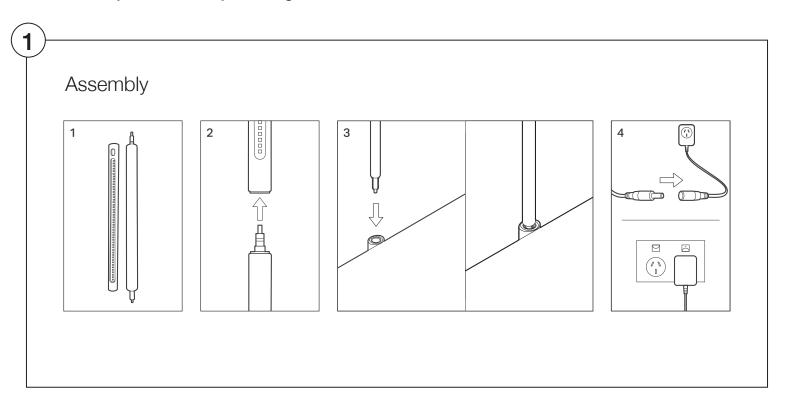
Assembly

Two People Are Required For Safe Assembly.

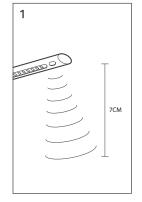
Opening Boxes:

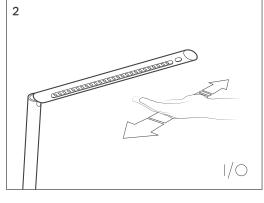
DO NOT use a knife to open the King Living boxes as you may damage your furniture. Peel off the tape, then lift & separate the cardboard flaps to open.

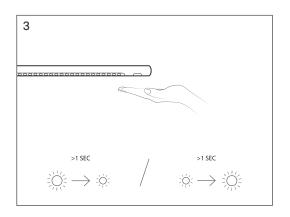
Assemble your furniture by following the instructions below.



Operation







PRODUCT INFORMATION

Input Voltage DC 12V
Light Source 48x SMD LEDs
Power Output 6W
Colour Tananatura 2000 2200K

Power Output 6W
Colour Temperature 2800-3300K
Switching Gesture Control